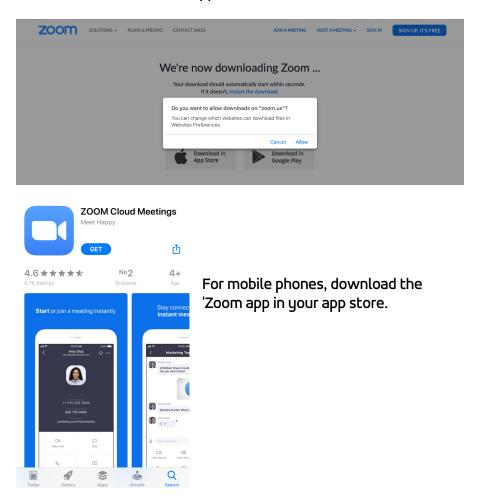
#### A VERY SIMPLE GUIDE ON HOW TO USE ZOOM VIDEO CONFERENCE

### **GET READY!**

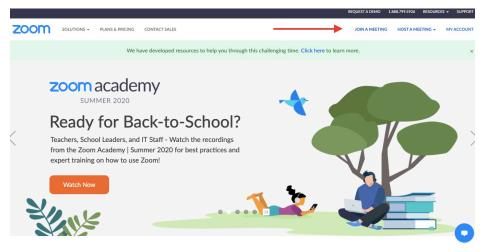
You can use a computer, a laptop or a mobile phone for a Zoom meeting, as long as your device has a camera and a mic (many are built-in so don't worry).

For computers and laptops, download and install the software. Download here: zoom.us/support/download

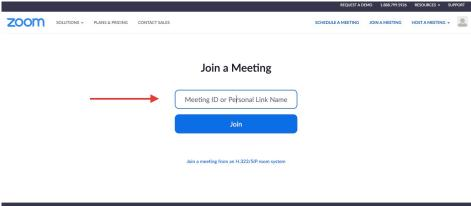


# JOIN A MEETING

... is very easy. You don't even need to sign in (but you do need to download and install the software/app).

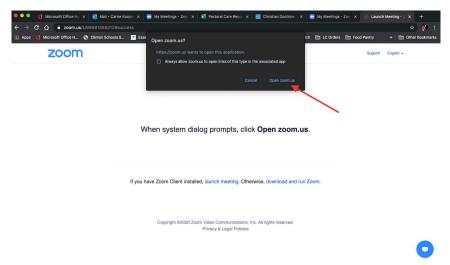


Click on '<u>Join a Meeting</u>' and type in the meeting ID & passcode you received.



About	Download	Sales	Support	Language	
Zoom Blog Customers Our Team Careers	Meetings Client Zoom Rooms Client Zoom Rooms Controller Browser Extension	1.888.799.5926 Contact Sales Plans & Pricing Request a Demo	Test Zoom Account Support Center Live Training	English •	

#### Click on Open zoom.us.



#### Click on Join With Computer Audio

Com Meeting									
A Recording									
				Computer Audio					
				<u></u>					
		Join With	Computer A	udio					
				ohone					
	Automatically jo	in audio by computer w	hen joining a	meeting					

## YOU ARE READY TO ZOOM

There a few options during a zoom call you can use to enhance your call experience.

- Muting yourself
- Turning on and off your camera
- Viewing other participants
- Chatting with your class via text
- Applying emojis as a response
- Ending your sign in to the call

